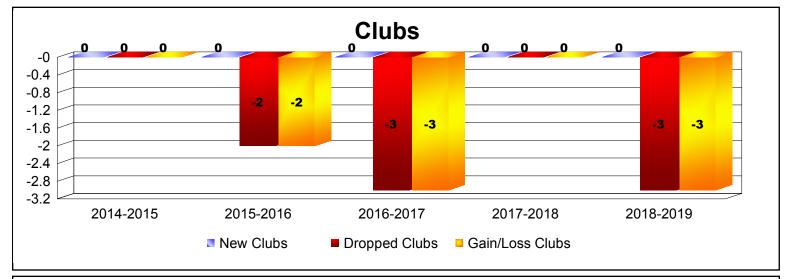
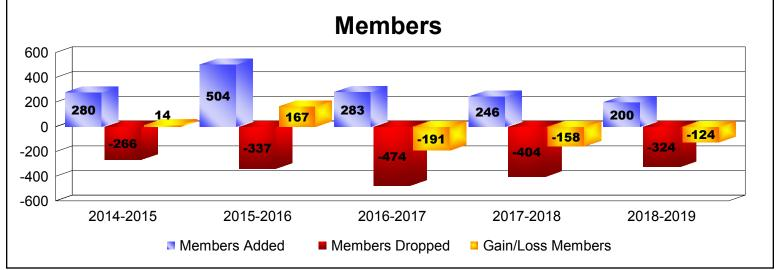
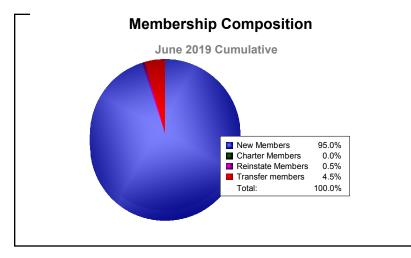
District 336 D

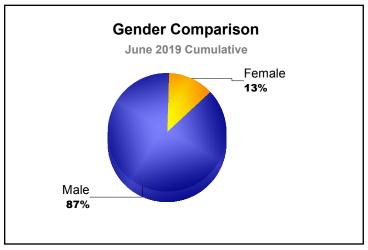
As of June 2019 Cumulative

Year	New Clubs	Dropped Clubs	Gain/ Loss Clubs	New Members	Charter Members	Reinstate Members	Transfer Members	Total Member Added	Total Members Dropped	Gain/ Loss Members
2014-2015	0	0	0	269	0	4	7	280	-266	14
2015-2016	0	-2	-2	496	0	1	7	504	-337	167
2016-2017	0	-3	-3	271	0	1	11	283	-474	-191
2017-2018	0	0	0	239	0	4	3	246	-404	-158
2018-2019	0	-3	-3	190	0	1	9	200	-324	-124
Average	0	-2	-2	293	0	2	7	303	-361	-58









MBR0065 Page 1 of 1 10/3/2019 3:09:11PM